

### Effect of Bokashi on Growth and Yield of Yardlong bean (Vigna unguiculata var. sesquapedalis)

By

Nur Farihin Binti Aman Zuria F15A0142

A thesis submitted of requirements for Degree of Bachelor of Applied

science (Agrotechnology) with Honours Faculty of Agro Based

Industry

UNIVERSITI MALAYSIA KELANTAN

2019

#### DECLARATION

I hereby declare that the work embodied in this report is the result of the original research and has not been submitted for a higher degree to any universities or institutions.

Student

Name: NUR FARIHIN BINTI AMAN ZURIA Date:

I certify that the report of this final year project entitled "Effect of Bokashi on Growth and Yield of Yardlong bean (*Vigna unguiculata var. Sesquapedalis*)" by Nur Farihin Binti Aman Zuria, matric number F15A0142 has been examined and all correction recommended by examiners have been done for the degree of Bachelor of Applied Science (Agrotechnology) with Honours, Faculty of Agro- Based Industry, Universiti Malaysia Kelantan.

Approved by :

Supervisor's Name : Dr Dwi Susanto

Date :

#### ACKNOWLEDGEMENT

Alhamdulillah to the Most Merciful and Most Gracious for the chance to complete my final year project report. I would like to express my deepest appreciation to all those who has provided me the possibility to complete this thesis.

Special gratitude to my final year project supervisor, Dr. Dwi Susanto who has contributed his time, guidance, patience and stimulate me to improve my thesis along writing period and give me a lot of encouragement for me to complete this thesis. Besides, I would like to thank to my supervisor for providing me a lot of knowledge where it is hard to find nowadays. Thank you for supervise me and my friends.

In addition, I would like to thank my supervisor for helping and guiding me regarding field session. Then, thank you to Universiti Malaysia Kelantan and Faculty of Agro-Based Industry because providing equipment and materials during cultivation process through 'Skim Geran Jangka Pendek' (SGJP). Without this grant, maybe this project might not done successfully. Also I would like to thank to entire Agropark staff especially Mr Aidil, Mr Kamarul and Mr Shaa'rani. Millions thanks also to my family for continuous support and thank you for being such a loyal backbone to complete this thesis.

Then, I would like to thank to my friends especially my teammates and my roommates who have given me so much support, advice, time and effort in ensuring this research project was successfully completed. Lastly, again thank you to Universiti Malaysia Kelantan for the opportunity to complete my degree study and by completing this final year project, I got a lot of knowledge and practical skills.

#### Effect on bokashi of growth yield of yardlong bean (Vigna unguiculata var. sesquapedalis)

#### ABSTRACT

Bokashi is one of the organic fertilizer made by fermenting organic matter with the addition of effective microorganism. Bokashi has been used in improving soil fertility in many countries and can improve the yield of many crops. The objective of this study was to determine the effect on different doses of bokashi on growth and yield of yardlong bean (*Vigna unguiculata* var. *sesquapedalis*). This study used Randomized Block Design (RBD) with six treatments (0 kg, 2000 kg, 4000 kg, 6000 kg, 8000 kg bokashi, and 10000 kg compost per ha). All treatments were repeated three times. Result shows that bokashi 4000 kg per ha was the best dose for growth and yield of yardlong bean.

Keywords: Bokashi, yardlong bean, growth, yield

# MALAYSIA

#### Kesan bokashi terhadap pertumbuhan kacang panjang renek (*Vigna unguiculata* var. *sesquapedalis*)

#### Abstrak

Bokashi adalah salah satu baja organik diperbuat melalui penapaian bahan organik dengan penambahan mikrorganisma berkesan. Objektif kajian ini adalah untuk menentukan kesan pada dos bokashi yang berlainan pada pertumbuhan dan hasil kacang panjang renek (*Vigna unguiculata* var. *sesquapedalis*). Bokashi telah digunakan untuk meningkatkan kesuburan tanah dalam beberapa buah negara dan dapat meningkatkan penghasilan banyak tanaman. Kajian ini menggunakan Reka Bentuk Blok Secara Rawak (RBD) dengan (0 kg, 2000 kg, 4000kg, 6000kg, 8000kg bokashi dan 10000kg kompos per ha). Semua rawatan diulang sebanyak tiga kali. Hasil kajian menunjukkan bahawa bokashi 4000 kg per ha adalah dos yang terbaik untuk pertumbuhan dan hasil kacang panjang renek.

Kata kunci: Bokashi, kacang panjang renek, pertumbuhan, hasil

#### TABLE OF CONTENT

	PAGE
DECLARATION	i
ACKNOW <mark>LEDGEM</mark> ENT	ii
ABSTRACT	iii
ABSTRAK	iv
TABLE OF CONTENT	v
LIST OF TA <mark>BLES</mark>	vii
LIST OF FIGURES	viii
LIST OF ABBREVIATION AND SYMBOLS	ix
CHAPTER 1 INTRODUCTION	
1.1 Research Background	1
1.2 Problem Statement	3
1.3 Hypothesis	3
1.4 Objective	3
1.5 Research Question	4
1.6 Scope of Research	4
1.7 Significant of Study	4
1.8 Limitation of Study	5
CHAPTER 2 LITERATURE REVIEW	6
2.1 Botany of yardlong bean	6
2.2 Agronomy of yardlong bean	7
2.3 Taxonomy of yardlong bean	8
2.4 Bokashi as added material	8
2.5 The nutrition of yardlong bean	10
CHAPTER 3 MATERIALS AND METHOD	
3.1 Materials and equipment	12
3.2 Planting of yardlong bean	13
3.2.1 Land preparations	13

3.2.2 Bokashi and chemical fertilizer NPK application	14
3.2.3 Direct sowing	14
3.2.4 Harvesting	14
3.3 Experimental Details	15
3.3.1 Treatment	15
3.3.2 Layout of experiment	16
3.4 Data collection	17
3.5 Experim <mark>ent design</mark>	17
CHAPTER 4 R <mark>ESULT AND DISCS</mark> SION	
4.1 Effect of bokashi on height of yardlong bean	18
4.2 Effect of bokashi on number of leaves of yardlong bean	20
4.3 Effect of bokashi on number of branches of yardlong bean	22
4.4 Effect of bokashi on tota number of biomass	23
4.5 Effect of bokashi on yield yardlong bean	24
CHAPTER 5 CONCLUSION AND RECOMMENDATION	26
REFERENCES	27
APPENDICES	
Appendix A: List of tables	30
Appendix B: Research progress	34



#### LIST OF TABLES

NO.		PAGE
2.1	The nutrition of yardlong bean	10
4.1	Effe <mark>ct of bokash</mark> i on height of yardlong bean	19
4.2	Effe <mark>ct of bokash</mark> i on number of leaves of yardlon <mark>g bean</mark>	20
4.3	Effect of bokashi on number of branches of yardlong bean	22
4.4	Effect of bokashi on total biomass of yardlong bean	23
4.5	Effect of bokashi on yield per plot of yardlong bean	24
A1	Plant height	30
A2	Number of leaves	31
A3	Number of branches	32
A4	Total biomass	33
A5	Total number of yield	33

# FYP FIAT

# UNIVERSITI

## MALAYSIA

## KELANTAN

#### LIST OF FIGURES

NO.		PAGE
3.1	Layo <mark>ut of one pl</mark> ot	16
3.2	Expe <mark>rimental lay</mark> out for all plots	16
4.1	Height of yardlong bean	18
4.2	Number of leaves of yardlong bean	20
4.3	Number of branches of yardlong bean	22
B1	Yardlong bean seeds	34
B2	Land preparation	34
B3	Covering the plot with plastic silver shine	34

# FYP FIA

## UNIVERSITI MALAYSIA KELANTAN

#### LIST OF ABBREVIATIONS AND SYMBOLS

Abbreviation and symbols
DMRT
EM
G
На
Kg
NPK
EM

#### **Full Name**

Duncan's Multiple Range Test Effective Microorganisms Gram Hectare Kilogram Nitrogen-Phosphorus-Potassium Effective Microorganisms

# UNIVERSITI MALAYSIA

#### **CHAPTER 1**

#### INTRODUCTION

#### 1.1 Research Background

According to FAMA (1993), the per capita consumption of vegetables (exclude favouring category) in 1982 was 27.25 kg. Amongst the major vegetables, significant increases in per capita consumption between 1982 and 2001 were in sawi hijau (3.76 kg and 8.46 kg), cucumber (3.14 kg and 6.83 kg), cabbage (2.7 kg and 7.49kg), water spinach (1.68 kg and 4.47 kg), and Chinese spinach (1.75 kg and 3.64 kg). The growth in vegetable consumption is a good indication of the promising future growth in the vegetable sector. This is confirmed by Fatimah and Amna (2007), who suggested that per capita consumption of vegetables in Malaysia is expected to rise in view on the improvement in the standard of living and the growing health concern among the consumers.

One of the important economic growth crop in Malaysia is yardlong bean. It is considered to be relatively low pod yield because it is quite sensitive to adverse environmental conditions such as high temperatures, dry weather and even cloudy skies or heavy rain (Sarutayophat et al., 2007). There were various uses of yardlong bean. The vegetables are delicious and good if picked before they reach full maturity. In soups, the overlooked beans are used. The beans and leaves also are good for birds, birds and little mammals "VeggiesInfo," (2018).

Statistical reports The Malaysian Department of Agriculture showed a total of 3020 hectares in 2011, with an estimated total output of 41680 metric ton at RM 102.2 million. In Malaysia, there are about 7 long- bean varieties grown from seeds distributed by companies such as Eagle Seed (Sin Sin Huat), Leckat seeds and more. However, it is now believed that a sort of yardlong beans originated in the Philippines and were taken to southern Thailand before they were taken to northern Kedah (Anem, 2015).

In order to increase food production due to the demand nowadays, soil fertility amendment bokashi as compost is being applied in agricultural systems by utilize organic municipal waste and organic material as a manure. Composting is the biological decomposition and stabilization of organic substrates by mixed microbial population under optimum moisture, temperature and aeration conditions (Dalzell et al., 1987). However, compost properties vary widely depending on feeds and composting procedures (Bernal et al., 2009; Bertoldia et al., 1983).

Therefore, a research in to examining the effect of different doses of bokashi on the growth and yield of yardlong bean is needed. It is expected that the findings from this research can reduce the amount of compost application and the best dose of bokashi for yardlong bean can be obtained. Thus, farmers can apply bokashi with correctly doses to cultivate their crop.

#### **1.2 Problem Statement**

In conventional farming especially for vegetable cultivation farmers usually applied 10000 kg/ha of compost during preparation of bed. This is a large amount of compost. So, from this study is tried to reduce the use of compost bokashi application.

#### 1.3 Hypothesis

After applying bokashi treatment may not have significant impact on growth and yield of yardlong bean and can also reduce of compost.

H0 : There is no effect on growth and yield of yardlong bean crops after applying bokashi.

H1 : There is effect on growth and yield of yardlong bean crops after applying bokashi

#### 1.4 Objective

The objective of this study was to determine the effect on different quantity of bokashi on growth and yield of yardlong bean.



#### 1.5 Research Question

a) Does different amount of bokashi affect the growth and yield of yardlong bean?

#### 1.6 Scope of Research

This project is focusing on effect of different dose of bokashi. There are 6 treatments with different doses of bokashi including 0 kg per ha as negative control and 10000 kg of compost per ha as a positive control.

#### **1.7** Significant of study

This study was to determine the best dose of bokashi on yardlong bean. With the suitable rate of bokashi, it will produce higher yield. For sustainable agricultural systems within small-scale farming, composting can be a good option for developing effective plant nutrient management strategies in many situations. Government should encourage farmers to use compost such as bokashi that can increase healthy crop growth.



#### **1.8** Limitation of study

This research is limited by several factors. yardlong bean is quite sensitive to unfavourably environmental conditions, such as high temperature, dry weather, and even heavy rain. Due to this, it was easily infected by pests and diseases.



#### **CHAPTER 2**

#### LITERATURE REVIEW

#### 2.1 Botany of yardlong bean

Yardlong bean belongs to family Fabaceae. It is known as vegetable cowpea, asparagus bean, string bean, snake bean, snake pea, snap pea, and so on. In Malaysia yardlong bean called as "kacang panjang renek " (Fana et al., 2004; Sarutayophat et al., 2007). Yard long bean originally found in West Africa was later extensively cultivated in many Southeast Asian countries, including Malaysia, the Philippines, Indonesia and Thailand. ). Yardlong bean pods may grow to 10-20 cm long, but customers prefer them 10-12 cm in length and pencil-size (Benchasri et al., 2011; Benchasri et al., 2012).

The plants bloom in when the right time with a pair of large white or purple flowers. As indicated by Herklots (1972), it has three lobe leaves and long narrow pods and has a variable habit annually. Once pollinated, the flowers are followed by tiny dark green beans that reach 12 cm long in only a few days. According to Singh (1985), the flowers usually open early in the morning and close by noon. The flowers will fall off in the same day. Although yardlong bean resembles pole snap beans (*Phaseolus vulgaris*), it is botanically more closely related to southern cowpeas (*Vigna ung*uiculata).

#### 2.2 Agronomy of yardlong bean

Yard long bean is a warm-season crop. Temperatures for optimal growth are 27-30 °C. Heat and dry conditions are better tolerated than common field or lima beans (Rubatzky and Yamaguchi, 1997). According to Singh (1985), *Vigna unguiculata* sesquipedalis may be grown under less rainfall and more adverse conditions than *Phaseolus vulgaris*. It can be cultivated with moderate shade. The germination of seeds in the non- humid season should be planted in order to ensure stable growth. He added that *Vigna unguiculata* var *sesquipedalis* is almost completely self- pollinated as the main vectors by ants, flies and bees.

Yardlong bean tolerates acid soils but prefers soil pH range of 5.5 - 7.5. The plant thrives in soils that are loose, friable, and not too rich in nitrogen (Stephen, James M. 1994).

Despite the prospect of yardlong bean, high incidences of insect pests have reduced crop yields and poor quality. Farmers facing various problems especially in pests and diseases in cultivation of the crop such as pod borer, thrips, red mite, leaf miner, and leaf beetle (Rashid, 1993).



#### 2.3 Taxonomy of yardlong bean

The complete of taxonomy of yardlong bean is as follow:

Phylum: Spe<mark>rmatophyta</mark>

Subphylum: Angiospermae

Class: Dicotyledonae

Order: Fabales

Family: Fabaceae

Subfamily: Papilionoideae

Genus: Vigna

Species: Vigna unguiculata var. sesquipedalis

Source: United States Department of Agriculture (USDA), 2017

### 2.4 Bokashi as added material

Efforts can be made to improve the soil condition by adding some organic matter such as bokashi to increase the soil's organic matter content meanwhile to increase the soil's ability to absorb and exchange nutrients in the soil. The application of inorganic fertilizer would therefore be more efficient because the nutrients released will be absorbed by the organic matter and made available to the plants so that the plants grow and develop optimally and produce high yields. More than 2% of the soil's organic matter will generate additional agricultural systems (Hairiah et al., 2000).

Effective Microorganisms or EM is a blend of microorganisms, primarily lactic acid bacteria, coexisting in liquid media of pH of 3.5. It has been claimed that EM addresses a range of environmental concerns including water quality, the remediation of heavy metals from soil, and management in composting, however its prominent use is improving soil quality and plant growth in agricultural settings (Higa 2003). EM may be diluted and used as a spray to improve plant growth and suppress disease, but it is most effective when combined with organic materials to make bokashi, effectively decomposing wastes with no odor, giving way to the fermented soil conditioner (Higa, 1991).

Some studies have shown improvements in soil fertility and crop growth with bokashi applications, while others have reported negligible effects (Mayer et. al. 2010). For example, a study in China showed that EM bokashi treatments significantly increased grain yields, nutrient content in straw and grain, and straw biomass in wheat (Hu and Qi, 2013). Other than that, Gómez-Velasco et al. (2014) studied coffee growth and soil biological properties three organic compost, vermicompost and bokashi treatments. In the study, the bokashi was not inoculated with EM but with yeast. In bokashi treatments, the biggest increase in fresh shooting and root weight occurred.

Bokashi as a compost also provide organic acids that help to dissolve soil nutrients and make them available for the plants (Diwarkar, 2004). Additionally, other benefits of bokashi consist of increasing moisture retention in the soil, greater movement and availability of phosphorus and micronutrients due to complexation, improve soil structure with corresponding increase in infiltration rate and decrease in soil bulk density, also increase buffering capacity against drastic changes in pH, and complexation of 3+ aluminium ion (Al) thereby reducing its toxicity (Tisdale et al, 1985).

The presence of this compost on the soil surface has some effects on soil physical properties such as reducing impact of rain drop on soil surface which might cause splash erosion. Also reducing evaporation and excessive heating and allowing microbiological activity to occur at optimum temperature (Uwizeyimana, 1997).

#### 2.5 The nutrition of yardlong bean

Yard long bean is rich in protein, calcium, iron, riboflavin, phosphorus, potassium, and vitamin A. In addition, it is a very good source of vitamin C, folate, magnesium, and manganese (Asian Vegetable Research Development Center AVRDC, 2015; Yamaguchi, 1983; Hugque et al., 2012) Table 2.1 shows the nutrient content in yardlong bean.

Principle	Nutrient Value	Percentage of RDA
Energy	47 Kcal	2%
Carbohydrate Protein	8.35 g	6%
Total Fat	2.8 g	5%
Cholestrol	0.40	2%
	0 mg	0%
KL	Vitamins	ANI
Riboflavin	0.110 mg	9%
Thiamin	0.107 mg	9%

Table 2.1: Nutrition content in yardong bean

Vitamin	8.65 IU	29%
	Minerals	
Calcium Magnesium	50 mg 44 mg	5% 11%
		1170

#### CHAPTER 3

#### **MATERIALS AND METHOD**

#### 3.1 Materials and equipment

The planting materials and equipment that was used in this experiment were:

- Yardlong bean seed (5 packs)
- Bokashi
- Hoe
- Measuring tape
- Silver shine plastic
- Balance
- Watering horse
- Chemical fertilizers NPK 15:15:15

Yardlong bean seed was used from Leckat seed. Bokashi was used as fertilizer at different dosage in this experiment. Seeds were sowed direct to the soil. Hoe and measuring tape were used during preparation of land. Then, silver shine plastic was seed to cover the plots. Last was bokashi as a fertilizer and chemical fertilizers NPK 15:15:15 were applied during preparation of plot.

#### 3.2 Planting of yardlong bean

#### 3.2.1 Land preparations

This project was conducted at Agropark UMK Jeli Kelantan. Test crop in this project was Yardlong bean. Land preparation was conducted one month before planting. The activities was started by land clearing and the weed also is cleared. The main purpose is to improve the structure of the soil (better ventilation, permeability and root zone loosening) in order to facilitate root penetration. There were 3 replication with 18 plots. Each replication contains 6 plots that were different treatment of bokashi dose. One plot was about 1.5cm width  $\times$  3.0m length. Each plot have 10 plants. Planting space was between 60cm x 40cm. Total number of plants that were planted are 180. The seed also was sown into the plot.



# **FYP FIAT**

#### 3.2.2 Bokashi and chemical fertilizer NPK application

All plots were applied with the same amount of fertilizer. Each plot were applied 75g NPK 15:15:15. The treatment in this experiment were the different dose of bokashi at 6 treatments. After applying bokashi and chemical fertilizer NPK is completed, the plot was covered with silver shine plastic. The aim used silver shine plastic is to control moisture content in bed and to control from weed growth.

#### 3.2.3 Direct sowing

Yardlong bean were sown into the bed. The seed was sown 3 cm apart and 2 cm fine soil is covered. The germination seeds can be seen after five days. At the early stage, yardlong bean was watered twice daily early in the morning and late evening.

### 3.2.4 Harvesting

Yardlong bean can be harvest in week 6. The growth and development of yardlong bean was during 6 weeks. It can be harvested every two days afterwards. If beans are left to mature, plants will stop producing.



#### 3.3.1 Treatment

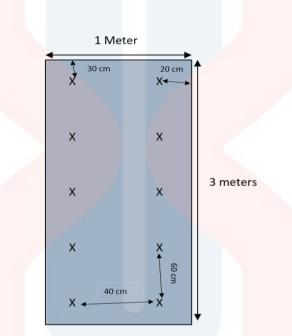
The treatment in this experiment was the different dose of bokashi at 6 treatments. The treatments were:

T1: 0 kg of bokashi per hectare (negative control)	=0 g per plot
T2: 2000 kg of bokashi per hectare	= 600 g per plot
T3: 4000 kg of bokashi per hectare	= 1200 g per plot
T4: 6000 kg of bokashi per hectare	= 1800 g per plot
T5: 8000 kg of bokashi per hectare	= 2400 g per plot
T6: 10000 kg of compost per hectare (positive control)	= 3000 g per plot

# UNIVERSITI MALAYSIA KELANTAN

#### 3.3.2 Layout of Experiment

The layout of this experiment is shown below.





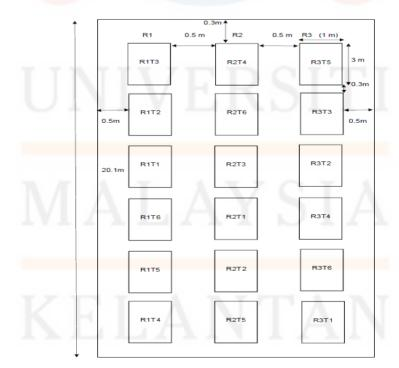


Figure 3.2: Experimental layout for all plot

#### 3.4 Data collection

The growth and development of yardlong bean was observed follow the parameters that were plant height, total number of leaves, total number of branches, total number of flowers, total number of inflorescent, total yield per plot, total biomass. After harvested, yardlong bean were cleaned and weighed for biomass.

Plant height was measured in centimeter (cm). It was measured from root base to the highest shoot tips. Number of leaves was observed by calculating the leaves that open perfectly. Total yield was weighed after root was cut. Total biomass also obtained by weighing the overall parts of plants including roots. Total yield and total biomass was recorded in gram (g).

#### 3.5 Experiment design

All data were analysed using One-way ANOVA in combined with Duncan's test utilizing programming SPSS and Microsoft Excel This experiment had one factor with six level. The design was arranged by using Randomize Block Design (RBD).



#### **CHAPTER 4**

#### **RESULT AND DISCUSSION**

#### 4.1 Effect of bokashi on height of yardlong bean

Figure 4.1 shows the effect of bokashi on height of yardlong bean

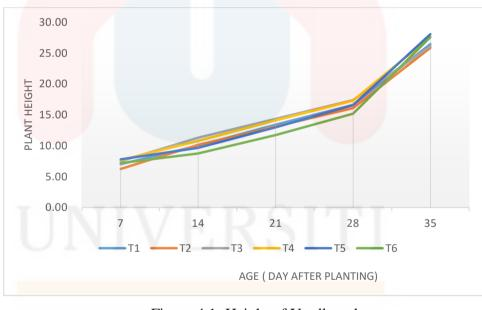


Figure 4.1: Height of Yardlong bean



18

Treatment	Height (cm) at day 35	
T1 = 0kg Bokashi/ha	26.4°	
T2 = 2000k <mark>g Bokashi</mark> /ha	27.6 <sup>bc</sup>	
T3 = 4000k <mark>g Bokashi/h</mark> a	27.7 <sup>bc</sup>	
T4 = 6000k <mark>g Bokashi/h</mark> a	30.4 <sup>b</sup>	
T5 = 8000k <mark>g Bokashi/h</mark> a	34.6 <sup>a</sup>	
T6 = 1000kg Compost/ha	30.1 <sup>b</sup>	

Table 4.1: Effect of bokashi on height of yardlong bean

Values followed by same letter is not significantly different based on DMRT for alpha 0.05

Figure 4.1 shows the highest of yardlong bean with different treatment of bokashi . The data was measured from week 1 until week 5 after transplanting. Every week, height of yardlong bean increases gradually. At the early stage, all treatments did not show any different between them. Treatment 5 shows good performance which is the highest average of height while treatment 1 showed least performance. For treatment 2, treatment 3, treatment 4 shows the average height is only slignificantly different between them.

Table 4.1, the highest value of plant height is treatment 5. The lowest value of plant height is treatment 1. The application of bokashi is clearly showed that effect number of height, number of leaves and other parameters (Soeparjono, 2016).



#### 4.2 Effect of bokashi on number of leaves of yardlong bean

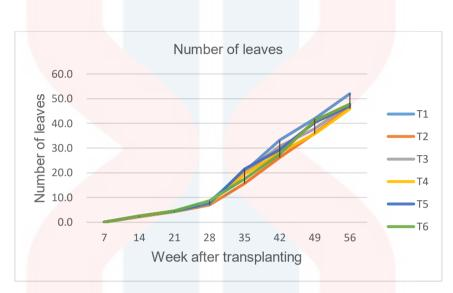


Figure 4.2 show the effect of bokashi on number of leaves of vardlong bean

Figure 4.2: Number of leaves of yardlong bean

Treatments	Leaves at day 42
T1 = 0kg Bokashi/ha	4.4 <sup>c</sup>
T2 = 2000kg Bokashi/ha	4.5 <sup>bc</sup>
T3 = 4000kg Bokashi/ha	4.7 <sup>abc</sup>
T4 = 6000kg Bokashi/ha	5.4 <sup>a</sup>
T5 = 8000kg Bokashi/ha	5.3 <sup>bc</sup>
T6 = 10000kg Bokashi/ha	5.2 <sup>bc</sup>

Table 4.2: Effect of bokashi on number of leaves
--

Values followed by same letter is not significantly different based on DMRT for alpha 0.05

Figure 4.2 shows the number of leaves during 5 weeks after transplanting. For the first third week, the number of leaves do not show any effect at the early stage. Then, after week 3 all treatments started producing more number of leaves. The highest number

of leaves is belong to treatment 4 which is 5.4 that only slignificantly different with treatment 5 which is 5.2. This is due to the treatment 5 replicate 1, the plant get affected by diseases and producing less number of leaves. In this matter, bokashi would produce high number of leaves compared to the application of compost.

However, the data given in table 4.2 indicates significant different among treatments for number of leaves. The highest treatments is treatment 4. Next, the lowest treatments is treatment 1. Thus, there is significance different among treatment in producing number of leaves while treatment 5 and treatment6 showed not significant different.

Besides that, the higher number of leaves can relate to the yield in order to produce by yardlong bean. When the number of leaves increases, the more sunlight received. So, it can make photosynthesis well. This can be relate with the research by Soeparjono (2016), stated that leaves absorbed sunlight for photosynthesis process affect the production of ginger.

# UNIVERSITI MALAYSIA KELANTAN

#### 4.3 Effect of bokashi on number of branches of yardlong bean

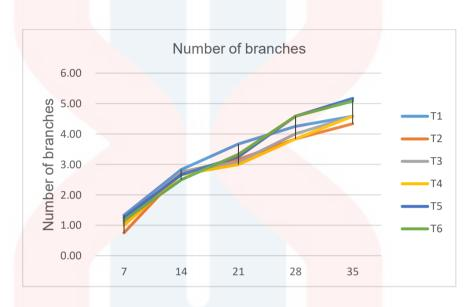


Figure 4.3 shows the effect of bokashi on number of branches of yardlong bean

Figure 4.3: Number of branches of yardlong bean

Treatment	Branches at day 21
T1 = 0kg Bokashi/ha	2.83 <sup>a</sup>
T2 = 2000kg Bokashi/ha	$2.70^{a}$
T3 = 4000kg Bokashi/ha	2.53 <sup>a</sup>
T4 = 6000kg Bokashi/ha	3.03 <sup>a</sup>
T5 = 8000kg Bokashi/ha	3.37ª
T6= 10000kg Compost/ha	2.93 <sup>a</sup>

Table 4.3:	Effect on	number	of branches	of	yardlong bear	ı
14010 1101	Direct on	mannoor	or oraneneo	<b>U</b> 1	, ai ai oing obai	•

Values followed by same letter is not significantly different based on DMRT for alpha 0.05

Figure 4.3 shows the number of branches of yardlong bean during 5 weeks after transplanting. After week 3, it begin to produce more number of branches. The highest number of branches had been achieved by Treatment 5. This can be figured out by application of bokashi can produce number of branches.

However, the data given in Table 4.3 shows that no significant differences among treatments for number of branches. The highest performance was Treatment 5. The highest number of branches was observed by Treatment 5 which are 3.37 that was no significant different from others treatment. Then, the less performance is treatment 3.

#### 4.4 Effect on bokashi on total biomass

Table 4.4 shows the total biomass of yardlong bean.

	5 0	
Treatment	Total biomass (g)	
T1 = 0kg B <mark>okashi/ha</mark>	125 <mark>6<sup>b</sup></mark>	_
T2 = 2000k <mark>g Bokashi/h</mark> a	144 <mark>1<sup>b</sup></mark>	
T3 = 4000kg <mark>Bokashi</mark> /ha	1344 <sup>a</sup>	
T4 = 6000kg Bokashi/ha	1646 <sup>ab</sup>	
T5 = 8000kg Bokashi/ha	1469 <sup>a</sup>	
T6= 10000kg Compost/ha	1532 <sup>a</sup>	

Table 4.4. Effect of bokashi on total biomass of yardlong bean

Values followed by same letter is not significantly different based on DMRT for alpha 0.05

Biomass was achieved to know the development of root. Roots crucial to determine the nutrients achieved by the soil. The higher the amount of biomass, the higher the weight of roots. From this data, the highest total biomass achieved by Treatment 4.

From the table 4.4, we can saw that the higher total biomass among bokashi treatment especially from Treatment while the lowest total biomass was obtained by Treatment 1.

From the table 4.4, Treatment 1 and Treatment 2 was not significantly different to each other but it significantly different to Treatment 3, Treatment 5 and Treatment 6.

#### 4.5 Effect of Bokashi on yield of Yardlong bean

Table 4.5 shows the yield of yardlong bean plot

Treatment	Yiel <mark>d per plot</mark> (
T1 = 0kg Bo <mark>kashi/ha</mark>	1842.67 <sup>b</sup>
T2 = 2000kg Bokashi/ha	1861.00 <sup>b</sup>
T3 = 4000kg Bokashi/ha	2840.00 <sup>a</sup>
T4 = 6000kg Bokashi/ha	2592.77 <sup>ab</sup>
T5 = 8000kg Bokashi/ha	3039.00 <sup>a</sup>
T6= 10000kg Compost/ha	2826.08 <sup>a</sup>

Table 4.5: Effect of bokashi on yield per plot of Yardlong bean

Values followed by same letter is not significantly different based on DMRT for alpha 0.05

Table 4.5 shows the yield of yardlong bean per plot. We can saw that Treatment 3, Treatment 4, Treatment 5, and Treatment 6 were not significantly affect each other in producing yield of yardlong bean. Among them, Treatment 3 produce height yield.

Therefore, any application of bokashi can be apply to achieve better yield instead of reducing the cost. Thus, Treatment 3 should be apply. Study by Lei Dou (2012) stated that application of bokashi increased yield of crop. The use of organic fertilizers such as bokashi can help to modify the plant microclimate, which in turn can optimally improve yardlong bean production. Organic matter can improve fertility, structure and will indirectly retain aggregation and porosity of the soil, which means it will maintain the soil's capacity to hold water (Forth, 1994).

Other than that, it also indicates that application of bokashi can improve soil conditions that favor plant growth, increase soil biological life and optimize the availability and the balance of nutrient cycling through nitrogen fixation, nutrient absorption, addition and cycling of external fertilizers. The availability of plant nutrients also is one of the factors affecting crop productivity.

Environmental factors are also believed to play a role in optimizing crop yardlong bean. The ability of yardlong bean to produce pods is highly dependent on interactions between plants and environmental factors. Organic materials have an important role in soil fertility, among others as a source of plant nutrients, forming a stable structure which has an influence on the growth and development of plants (Sabarudin et., al 2013)



#### **CHAPTER 5**

#### **CONCLUSION AND RECOMMENDATION**

In conclusion, application of bokashi showed a positive effect in production yardlong bean. Different amount of bokashi application significantly affects the growth development and yield of yardlong bean. Treatment 3 showed the best performance on the plant height, number of leaves and total yied per plot. Thus Treatment 3 produced high number of yield due to the treatment produce high output and available cost. While the least performance is Treatment 1 because of the lowest of plant height, number ofleaves, total yield per plot.

This research has given information on effect of different dosage of bokashi on the growth performance and yield production. So, it was good for farmers in order to increase the production growth ad yield of plant by applying bokashi fertilizer. If they have knowledge on the composting bokashi can produce it by themselves and they can reduce much of their cost.



#### REFERENCES

Anem." Kacang Panjang Renek." Anim Agro Technology, 12 Jan 2015, http://animhosnan.blogspot.com/2015/02/kacang-panjang-renek.html

Asian Vegetable Research Development Center. (2015). How to Grow Yard Long Bean. Retrieved from http://203.64.245.61/web\_crops/ indigenous /SI-yard\_ long\_ bean.pdf

Bernal, M.P., & Alburquerque, J.A., Moral, R., (2009). Composting of animal manures and chemical criteria for compost maturity assessment. A review. Bioresource Technology 100, 5444-5453.

Benchasri, S., Bairman C., & Nualsri C. (2011). Evaluation of yard long bean and cowpea for resistance to *Aphis craccivora Koch* in southern part of Thailand. The Journal of Animal and Plant Sciences, 22(4). Retrieved from http://thejaps.org.pk/docs/V-22-4/34.pdf

Benchasri, S., Bairman C., & Nualsri C. (2012). Investigation of cowpea and yard long bean for resistance to Bean Aphids (*Aphis craccivora Koch*) in southern part of Thailand. Proceedings of the International Conference on Agricultural and Animal Science, 22, 119-121. Retrieved from http://www.ipcbee.com/vol22/25-CAAS 2011-X20007.pdf

Bertoldia, M.d., Vallini, G., Pera, A., (1998). The biology of composting: A review Waste Managemnet & Research 1, 157-176.

Diwarkar,(August,2004).Organicmanure.(http://www.icrisat.org/vasat/learning\_resources/OrganicFAQs/organic\_manure.htm] site visited 19 November 2018.

Dalzell, H., Gray, K., Biddlestone, J. & Thurairajan, K. (1987). Soil Management: Compost Production and Use in Tropical and Subtropical Environments. Food and Agriculture Organization of the United Nations, 56.

FAMA (1993) Time Series Data: Vegetables, 1982-1991, Agricultural Market Information System, Federal Agricultural Marketing Authority, Malaysia.

Fana, S. B., Pasquet, R. S., & Gepts, P. (2004). Genetic diversity in cowpea [*Vigna unguiculata* (*L.*) *Walp.*] as revealed by RAPD markers. Genetic Resources and Crop Evolution, 51. Retrieved from http://www.plantsciences.ucdavis.edu/gepts/Ba% 20et%20al.%202004.pdf

Fatimah, M.A. and Amna, A.A.H. (2007) The Malaysian Fruits Industry in Half a Century: Realities and Prospects. In Fatimah, M.A., Nik Mustapha, R.A.,

Bisant, K. and Amin Mahir, A, ed. 50 Years of Malaysian Agriculture: Transformational Issues, Challenges and Direction, University Putra Malaysia Press.

Gómez-Velasco, D.A., Álvarez-Solís, J.D., Ruiz-Valdiviezo, V.M., Abud-Archila, M., Montes-Molina, J.A., Dendooven, L., Gutiérrez-Miceli, F.A., (2014). Enzymatic activities in soil cultivated with coffee (*Coffea arabica L. cv.* "Bourbon") and amended with organic material. Communications in Soil Science and Plant Analysis 45, 2529–2538. doi:10.1080/00103624.2014.932375

Hairiah, K., Widianto, Utami, S.R., Suprayogo, D., Sunaryo, Sitompul, S.M., Lusiana, B., van Noorwijk, M. and Cadisch, G. (2000). Biological Management on Acid Soil, Reflection of Experiences from North Lampung. International Centre for Research in Agroforestry, Bogor. pp 63 – 79.

Herklots, G. A. C. (1972). Vegetables in South-East Asia. London: George Allen & Unwin Ltd.

Higa, T., (1991). Effective microorganisms: A biotechnology for mankind, in: Proceedings of the First International Conference on Kyusei Nature Farming. US Department of Agriculture, Washington, DC, USA. pp. 8–14.

Higa, T., (2003). Kyusei Nature Farming and Environmental Management Through Effective Microorganisms-The Past, Present and Future, in: Seventh International Conference on Kyusei Nature Farming, Christchurch, New Zealand, http://www. Infrc. Or. Jp/english/KNF\_Data\_Base\_Web/7th\_Conf\_KP\_2. Html.

H.P. Forth, 1994. Basic Soil Science. Publisher Erangga, Jakarta, 6th Edition, (1994).

Hu, C., Qi, Y., (2013). Long-term effective microorganisms application promote growth and increase yields and nutrition of wheat in China. European Journal of Agronomy 46, 63–67. doi:10.1016/j.eja.2012.12.003

Hugqe, A. M., Hossain M. K., Alam N., Hasanuzzaman M., & Biswas B. K. (2012). Genetic divergence in yard long bean (*Vigna unguiculata (L.) Walp. ssp. sesquipedalis Verdc.*). Bangladesh Journal of Botany, 41(1). Retrieved from http://www.google.co.th/url?url=http://www.banglajol.info/index.php/BJB/article/down load/11084/8112&rct=j&frm=1&q=&esrc=s&sa=U&ved=0CBUQFjAA

L. Sabaruddin, L.M.H. Kilowasid, and H. Syaf, Effect of "Komba-Komba" pruning compost and planting time of mungbean in intercropping with maize on yield and soil fauna, Agrivita Vol. 35, No. 1, 2013, pp. 1321.

Martínez-Blanco, J., Lazcano, C., Christensen, T.H., Muñoz, P., Rieradevall, J., Møller, J., Antón, A. & Boldrin, A. (2013). Compost benefits for agriculture evaluated by life cycle assessment. A review. Agronomy for Sustainable Development, 33, 4, pp. 721-732.

Mayer, J., Scheid, S., Widmer, F., Fließbach, A., Oberholzer, H.-R., (2010). How effective are "Effective microorganisms® (EM)"? Results from a field study in temperate climate. Applied Soil Ecology 46, 230–239. doi:10.1016/j.apsoil.2010.08.007

Rashid, M.M. (1993). Begun Paribarer Shabji.Shabji Biggan (in Bangla). First ed. Bangla Academy, Dhaka, Bangladesh.

Rubatzky, V. E. & Yamaguchi M. (1997). World Vegetables: Principles, Production, and Nutritive Values. New York, NY. Chapman and Hall.

Sarutayophat, T., Nualsri C., & Santipracha Q. (2007). Characterization and genetic relatedness among 37 yard long bean and cowpea accessions based on morphological characters and RAPD analysis. Songklanakarin Journal of Science and Technology, 29(3). Retrieved from http://rdo.psu.ac.th/sjstweb/journal/29-3/0125-3395-29-3-0591-0600.pdf

Singh, S. R., & Rachie, K. O. (1985). Cowpea: Research Production and Utilization. Great Britain: John Willey & Sons

Stephens, James M. 1994. Bean, yard-long Vigna unguiculata subsp. sesquipedalis (L.) Verde. FactSheet HS-562. Hort. Sci. Dept., Inst. Of Food and Agri. Sci. University of Florida. Gainesville, Florida.

Stevens, P. F. (2007) Angiosperm Phylogeny Website Version 9

Tisdale, S. L.; Nelson, W., & Beaton, J. D. (1985). Soil fertility and Fertilizers, fourth edition, Macmillan Publishing Company New York. 754pp.

Uwiziyemana, J.de D. (1997). Nitrogen mineralization and maize yield from a three years fallow of *Prosopis chilensis*. Dissertation for Award of MSc Degree at Sokoine University of Agriculture, Morogoro, Tanzania. 59pp

"Yardlong bean types and its various uses." VeggiesInfo, 11 December 2018. Retrieved from https://veggiesinfo.com/yardlong-bean-types-various-uses/

Yamaguchi, M. (1983). World Vegetable: Principles, production and Nutritive Values. Connecticut, CT. AVI.



#### APPENDICES

#### APPENDIX A: List of tables

	1 abi	e AI: Plant n	eigin			
Treatment	Average Plant Height (cm)					
	Week1	Week2	Week3	Week4	Week5	
T1R1	7.5	10.5	15.5	18.9	28.9	
T1R2	6.1	8.7	12.0	14.9	28.8	
T1R3	7.4	10.8	13.2	16.0	27.2	
T2R1	3.8	10.9	14.0	47.6	27.1	
T2R2	7.6	9.9	17.1	20.5	30.9	
T2R3	7.3	9.2	12.5	15.8	28.2	
T3R1	7.9	7.5	11.5	15.8	30.8	
T3R2	6.5	9.5	13.6	16.6	28.1	
T3R3	8.1	11.3	16.8	21.4	31.7	
T4R1	8.6	14.0	17.5	24.3	29.5	
T4R2	6.9	11.9	15.2	18.8	29.1	
T4R3	7.9	11.9	17.4	22.9	32.5	
T5R1	7.4	11.8	15.2	13.1	23.8	
T5R2	8.0	11.6	14.8	18.3	29.0	
T5R3	6.7	9.7	15.3	22.3	29.4	
T6R1	8.3	10.4	15.8	19.8	30.5	
T6R2	6.1	10.1	14.1	18.8	29.2	
T6R3	7.1	10.9	15.5	21.5	30.5	

Table A1: Plant height

Treatment	Number of Leaves							
	Week	Week	Week	Week	Week	Week	Week	Week
	1	2	3	4	5	6	7	8
T1R1	0.0	2.3	4.5	11.5	26.0	41.0	48.0	56.8
T1R2	0.0	2.3	4.3	7.3	17.3	26.0	36.8	48.5
T1R3	0.0	2.0	4.3	6.5	18.5	32.5	41.0	50.8
T2R1	0.0	2.5	4.3	7.0	11.3	20.0	30.3	40.5
T2R2	0.0	2.5	4.8	9.0	30.3	39.8	42.3	52.0
T2R3	0.0	2.3	4.3	6. <mark>8</mark>	17.0	24.5	35.0	45.0
T3R1	0.0	2.8	4.5	7.0	17.3	23.8	44.0	44.0
T3R2	0.0	2.5	5.0	12.3	18.3	34.3	44.5	54.3
T3R3	0.0	2.5	<mark>4.</mark> 5	10.3	32.8	36.8	43.0	52.5
T4R1	0.0	2.8	5.3	9.3	26.8	38.0	45.8	54.5
T4R2	0.0	<mark>2.8</mark>	5.5	9.5	19.0	29.5	39.0	50.0
T4R3	0.0	2.5	5.5	10.0	21.8	36.3	45.8	55.8
T5R1	0.0	3.0	4.5	5.3	13.0	30.8	36.5	47.0
T5R2	0.0	3.0	5.8	11.0	41.3	43.0	50.8	60.5
T5R3	0.0	3.0	5.5	13.5	27.5	38.3	45.0	56.3
T6R1	0.0	3.0	5.3	8.0	31.5	24.0	39.5	52.0
T6R2	0.0	3.0	4.5	5.8	15.5	28.0	38.8	52.8
T6R3	0.0	3.0	5.8	12.3	36.0	43.8	51.3	62.8

Table A2: Number of leaves

## MALAYSIA

Treatment	Number of Branches					
	Week4	Week5	Week6	Week7	Week8	
T1R1	2.0	2.5	4.0	5.3	5.5	
T1R2	0.3	2.5	3.3	3.3	3.8	
T1R3	1.8	3.5	3.8	4.3	4.5	
T2R1	0.3	2.3	2.5	4.0	4.8	
T2R2	1.3	2.5	3.0	3.8	4.5	
T2R3	1.5	3.3	3.5	3.8	4.5	
T3R1	1.0	2.3	3.3	6.3	6.5	
T3R2	1.0	2.0	3.3	3.8	4.3	
T3R3	1.8	3.3	3.3	3.5	4.5	
T4R1	2.0	3.3	3.8	4.3	5.3	
T4R2	0.8	3.3	4.0	4.3	4.8	
T4R3	2.0	2.5	3.5	4.0	4.5	
T5R1	1.5	2.5	3.3	3.8	5.0	
T5R2	2.0	3.3	4.0	4.5	5.0	
T5R3	2.5	4.3	4.8	4.8	5.0	
T6R1	1.5	2.5	3.0	4.5	4.5	
T6R2	1.8	2.5	3.0	3.5	4.3	
T6R3	2.0	3.8	4.5	4.8	4.8	

Table A3: Number of branches

UNIVERSITI

## MALAYSIA

### KELANTAN

FYP FIAT

Treatment	R1	R2	R3			
T1	492	561	203			
T2	545	485	411			
T3	<mark>4</mark> 43	400	501			
T4	<mark>5</mark> 37	544	565			
T5	600	666	203			
<b>T6</b>	522	500	510			

Table A4: Total biomass

Table A5: Total number of yield

	5	
Treatment	Total number	
	of yield	
T1R1	2139	
T1R2	1447	
T1R3	1942	
T2R1	1315	
T2R2	2061	
T2R3	2207	
T3R1	2456	
T3R2	3497	
T3R3	2567	
	2337	
T4R2	2494.3	
T4R3	2947	
T5R1	3232	
T5R2	3029	
T5R3	2856	
T6R1	3072	
T6R2	2301.3	
T6R3	3105	

#### **APPENDIX B: Research Progress**



Figure B1: Yardlong bean seeds



Figure B2: Land preparation



Figure B3: Covering the plot with plastic silver shine.



